

DescriptionPulmonary drug delivery system

Priya Patel's1*, Prof. Bhavna Joshi2, Dr. Umesh Upadhyay3

 1 VIIth Semester B-Pharm, Sigma Institute of Pharmacy, Bakrol, Ajwa, Vadodara – 390019 (Gujarat, India). 2 Assistant Professor, Sigma Institute of Pharmacy, Bakrol, Ajwa, Vadodara - 390019 (Gujarat, India). 3 Principal, Sigma Institute of Pharmacy, Bakrol, Ajwa, Vadodara - 390019 (Gujarat, India). *Corresponding Author:

Date of Submission: 25-10-2020	Date of Acceptance: 09-11-2020

ABSTRACT: Pulmonary course is one of the most established and utilized for organization of medication. A medication conveyance to the medication is testing and inventive now a days. This course shows more impact and less unfavourable impact on set activity. The root of breathed in treatments seen in 4000 years prior, where individuals smoke the leaves belladonna atropa. This is significant region which sway treatment sickness, asthma, Coped and different infections. Presently a days pneumonic medication conveyance framework utilized for diabetes, angina pectoris. In this audit we summed up some headway and measurements structure, gadgets which utilized in pneumonic medication conveyance framework **KEYWORDS:** pneumonic,drug conveyance framework ,devices, nebulizer, freeze drying

I. INTRODUCTION

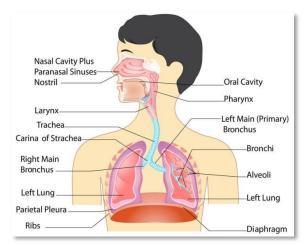


Fig.1 Pulmonary Drug Delivery System

Pulmonic course was use to treatment of various respiratory illnesses from the most recent decade. The inward breath treatments included the utilization of leaves from plants, fumes from sweetsmelling plants, resins, and myhrr. Through, around the turn of the nineteenth century, with the innovation of fluid nebuPulmonic course was use to treatment inception direct in to blood circulationlizers, these more current medicines formed into substantial drug treatments. In the 1920 s adrenaline can present as a nebulizer arrangement, in 1925 nebulizer porcine insulin was use in investigational concentrates in diabetes, and in1945 pneumonic conveyance of the recently uncovered penicillin was explore. steroids had been presented commotion between 1950s for the treatment of asthma and nebulizers were appreciate broadly use. In 1956 the pressured metered dose inhaler (pMDI) was put, in the course of the most recent fifty years, helped by the advances in atom plan and medication revelation the pMDI was ascended to turn into the significant remain for the asthma treatment. ¹the first pass digestion into the liver which can be moved through the aspiratory course whenever kept in the respiratory section of the lungs.²

Human anatomy and physiology3,4,5

The human respiratory system consisted of two regions,

- 1. Conducting airway
- 2. Respiratory region.

The aviation routes are additionally partitioned into different kinds, for example nasal pit, related sinuses, nasopharynx, oropharynx, larynx, windpipe, bronchi, and bronchioles. The respiratory district comprises of respiratory bronchioles, alveolar pipes, and alveolar sacs. The human respiratory plot is a spreading arrangement of air channels. The significant errand of the lungs is the gas trade, by adding oxygen to and eliminating carbon dioxide from the blood passing the aspiratory capillary bed.

1. Lungs: The respiratory lot begins at the nose and ends somewhere down in the lungs at an alveolar sac.



2. Nasopharyngeal sector: It is an "upper aviation route", which includes the respiratory aviation routes starting from the nose to the larynx.

3. Windpipe bronchial sector : This is likewise alluded to as "directing" or "focal aviation routes", which start at the larynx and expands by means of the windpipe, bronchi, and bronchioles and closures at the terminal bronchioles.

4. Alveolar locales: This is alluded to as "respiratory aviation routes", "fringe aviation routes" or "aspiratory areas", Comprising the respiratory bronchioles, alveolar channels, and alveoli.

5. Pneumonic epithelium: The lung contains in excess of 40 distinctive cell types, of which in excess of six line the aviation routes. The variety of aspiratory epithelia can be shown by inspecting its structure at three postulate levels.

6. The bronchi: These are fixed transcendently with ciliated and cup cells. Some serous cells, brush cells and Clara cells are likewise present with hardly any Kulchitsky cells.

7. The bronchioles: These are principally fixed with ciliated cuboidal cells. The recurrence of flagon and serous cells diminishes with movement along the aviation routes while the quantity of Clara cells increments.

II. ADVANTAGES OF PULMONARYDRUGDELIVERY:

1) It requires small and fraction of oral dose.

2) Low concentration in the systemic circulation are associated with reduced systemic side effects.

- 3) Rapid Onset of action
- 4) Avoidance of gastrointestinal upset

5) It is needle free pulmonary delivery

6) Degradation of drug by liver is avoided in pulmonary drug delivery 6,7

III. DISADVANTAGES OF PULMONARY DRUGDELIVERY

1)Improper dosing.

2) Difficult to use

3) Drug absorption may be limited by the physical barrier of the mucus layer.

4) Various factors affect the reproducibility on drug delivery on the lungs, including physiological and pharmaceutical barrier.5) difficult transport.

Pulmonary drug delivery devices:8,9,10,11,12,13

The lung has filled in as a course of medication organization for a large number of years. The source of breathed in treatments can be followed back 4000 years prior to India, where individuals smoked the leaves of the Atropa belladonna plant to smother hack. In the nineteenth and mid twentieth hundred of years, asthmatics smoked asthma cigarettes that contained strontium powder blended in with tobacco to treat the manifestations of their sickness. The advancement of current inward breath gadgets can be partitioned into three distinct classifications, the refinement of the nebulizer and the development of two sorts of reduced compact gadgets, the metered portion inhaler (MDI) and the dry powder inhaler (DPI)More itemized audits of inward breath innovation have been recently distributed.

Inhalation	Advantages	Disadvantages	
devices			
Nebulizers (jet, ultrasonic)	No specific inhalation technique co-ordination required Aerosolizes most drug	Time consuming Bulky No portable Delivers large doses Contents easily	
	solutions Delivers large doses Suitable for infants and people too sick or physically unable to use other devices	contaminated Relatively expensive Poor delivery efficiency Drug wastage Wide performance variation between different models and operating conditions	
Pressurized metered dose Compact inhalers (pMDI)	Compact Portable Multidose (approximately 200 doses) Inexpensive Sealed environment (no degradation of drug) Reproducible dosing	Inhalation technique and patient coordination Required High oral deposition Maximum dose of 5 mg Reproducible dosing Limited range of drugs available	



ISSN: 2249-7781

Dry powder	Compact	Respirable dose	
inhalers	Portable	dependent on	
(DPI)	Breath actuated	inspiratory flow	
	Easy to use	rate	
	No hand -	Humidity may	
	mouth-co -	cause powders	
	ordination	to aggregate and	
	Required	capsules to	
		soften	
		Dose lost if	
		patient	
		inadvertently	

Table 1: Inhalation device and themadvantages or disadvantages

Mechanism of drug release:

At the point when particles are breathed in into the lung, certain portion is gotten intherespiratory framework through contact with the wet airspace surfaces. This wonder is by and large alluded to as molecule testimony and is the premise of inward breath treatment

Impaction

Impaction of particles in the respiratory framework is because of idleness of particles. The likelihood of molecule testimony by impaction is identified with the mass of the individual molecule for example size and thickness and on the molecule's voyaging speed, which is controlled by the respiratory stream speed winning in the aviation routes [14]. Impaction is the prevailing testimony instruments for particles >1µm in the upper tracheobronchial areas. Each time the wind stream changes because of a bifurcation in the aviation routes, the suspended particles will in general go along their unique way because of latency and may affect on an aviation route surface. This system is profoundly reliant on streamlined distance across [15]

Sedimentation

Sedimentation is the settling out of particles in the more modest aviation routes of the bronchioles and alveoli, where the wind current is low and aviation route measurements are little. Sedimentation is because of gravitational powers and the pace of sedimentation is subject to the terminal settling speed of the particles. So sedimentation assumes a more noteworthy function in the affidavit of particles with bigger streamlined distances across. It gets immaterial for particles

exhales into the DPI most DPIs
contain lactose

 $<0.5\mu$ m.Hygroscopic particles may fill in size as they go through the warm, damp air sections, accordingly expanding the likelihood of statement by sedimentation [16]

Interception

Block attempt happens when a molecule contacts an aviation route surface because of its physical sizeorshape. In contrast to impaction, particles are kept by block attempt don't stray from their air smoothes out. Capture attempts well on the way to happen in little aviation routes in little aviation routes or when air smooth out is near an aviation route divider

Diffusion:

Diffusion is the essential component of testimony for particles less than0.5 microns in distance across and is administered by mathematical instead of streamlined size. Subsequently, the most noteworthy likelihood of molecule statement due to diffusional dislodging happens for minuscule particles breathed in into the lung fringe with its little aviation route measurements. Diffusional statement happens generally when the particles have quite recently

entered the nasopharynx, and is likewise well on the way to happen in the more modest aviation routes. As result of these actual powers following up on the vaporized molecule, its testimony in the lung is exceptionally subject to distance across. Generally particles bigger than 10 ?m will affect in the upper aviation routes and are quickly eliminated by hacking, gulping and mucociliary measures. A 8 ?m

molecule breathed in at 30 Lmin-1 has around a half possibility of affecting on the throat.



International Journal of Pharmaceutical Research and Applications **ISSN: 2249-7781**

Volume 5, Issue 2, pp: 482-490 www.ijprajournal.com

Drug	Uses	Carrier	Method
Tobramyc	Antibiotics	Nanopar	Emulsion-
in17		ticle	based
			spray-
			drying
Erythromy	Antibiotics	Micropa	Double
cin18	1 11110101000	rticle	emulsion/s
Chillo		Turene	olvent
			evaporatio
			n
Rifampici	Anti-	Nanopar	Solvent
n19	tuberculosis	ticle	evaporatio
1117	tubereulosis	tiele	n
Capreomy	Anti-	Liposom	Spray
cin20	tuberculosis	es	drying
Ketotifen	Anti-		Freeze
		Liposom	
fumarate2	inflammator	es	drying
1	У		ã
Tacrolimu	chronic	Liposom	Spray
s22	obstructive	es	drying
	pulmonary		
	disease		
Ipratropiu	Immunosupp	Microsp	Supercritic
m	ressant	here	al fluid
bromide23			crystallizat
			ion

Application of pulmonary drug delivery system:

Table 2: Application of pulmonary drug delivery

Method of preparation Drug involved in pulmonary drug delivery system:

Molecule size assumes a significant function being developed of pulmonic drug delivery system The ideal molecule size needed for pulmonic delivery is 1-5µm. Usually utilized techniques to accomplish this molecule size are micronization,

spray drying, spray freeze drying, supercritical liquid crystallization and double emulsion

Micronization24

utilizing appropriate dissolvable, By are shaped which is then precious crystal micronized to the necessary size. Energy prerequisite is tremendous for micronization. Polymorphic change and amorphous arrangement are the serious issues in this process which makes the strategy unsatisfactory for some cases

Spray drying25,26

Spray drying is a cycle that includes change of fluid Into dried particles. In this cycle fluid is showered into beads and afterward dried by utilizing hot air chamber. Splash drying can deliver uniform molecule size. This significant hindrance of this technique is it's not appropriate for thermolabile medications.

Spray freeze drying27

Spray freeze-drying is a mix of pSpray drying and freeze drying measure. In this strategy there is no warming advance. Sublimation system is utilized to eliminate the water from the particles. So this technique can be utilized for thermolabile medications.

Supercritical Fluid Crystallization28,29

Supercritical liquids are liquids (gases and fluids) at a temperature and weight, over their basic focuses. At this basic point, the liquid exists as a solitary stage. These liquids have preferred position of both fluid and gas. Supercritical liquids are exceptionally compressible at basic point. This technique might be partitioned into two kinds to be specific precipitation from supercritical arrangements and precipitation utilizing supercritical liquid as non-solvents or anti solvents. Carbon dioxide is broadly utilized as supercritical liquid in view of its appropriateness for heat delicate materials.

Double Emulsion/Solvent Evaporation30

This strategy is generally utilized for planning of microspheres and nanoparticles. This technique includes arrangement of o/w emulsion and ensuing expulsion of oil stage. The o/w emulsions are set up by emulsifying the slick stage containing the medication, polymer and natural dissolvable in a fluid arrangement containing emulsifying operator. The dissolvable is taken out by vanishing bringing about medication stacked polymeric nanoparticles. Instances of polymers utilized are PLA, PLGA and so on.

IV. FORMULATING APPROACHES OF PULMONARY DRUG DEVICES 31,32,33

Pulmonic drugs delivery are quickly assimilated aside from enormous macromolecules drugs, which may yield low bioavailability because of enzymatic debasement and/or low mucosal porousness. By utilizing saturation enhancers, for example.

surfactants, unsaturated fats. and saccharides, Chelating agent and protein inhibitors, for example, protease inhibitors we can improve the pulmonic bioavailability. In this plan the protein strength has a most significant issue: the dry powder detailing may require supports to look after pH, and



ISSN: 2249-7781

a surfactant, for example, a tween to lessen the opportunity of protein accumulation. For the anticipation of denaturation during delayed capacity, the stabilizers, for example, sucrose are added. Insulin liposomes are one of the ongoing ways to deal with the controlled arrival of aspiratory arrangement. Intratrachealconveyance of insulin liposomeshas fundamentally upgraded the ideal hypoglycemic impact.

Aerosol inhalation Intratracheal Instillation

4.2.1 DRUG DELIVERY DEVICES 34,35,36,37

For Pulmonary route, drug delivery devices play an important role equivalent to the formulation to that formulation. It is difficult to administer a formulation through a pulmonary route without suitable drug delivery devices.

The drug delivery devices are given below:

- Metered dose inhaler
 Dry powder inhaler
 Unit dose device
 A)spin haler
- B)rotahaler
- multidose devices
- A)turbohaler
- B)dischaler
- 3. Nebulizer
- A) Jet nebulizers
- B)Ultrasonic nebulizers
- C)vibrating mesh nebulizer

1. Metered dose inhaler:

The metered dose inhaler, called a MDI for short, is a pressurized inhaler that conveys prescription by utilizing a propellant spray shower. It is made out of four basic segments: the base definition (drug, propellant , excipients, and so forth) the compartment, the metering valve and actuator (or mouthpiece). It is a medication conveyance gadget which gives the fine beads of a medicament having the molecule size of less than 5 micrometers. It is utilized for the treatment of respiratory sicknesses, for example, asthma and COPD. They can be given from suspension or solution If there should arise an occurrence of suspensions plans, the substances that are insoluble in the force and dissolvable are scattered in the appropriate Propllent vehicle.

How to use the MDI,

- Shake the inhaler well before use (3 to 4 shakes)
- Remove the cap
- Breathe out, away from your inhaler

• Bring the inhaler to your mouth. Place it in your mouth between your teeth and close your mouth around it.

• Start to breathe in slowly. Press the top of your inhaler once and keep breathing in slowly until you have taken a full breath.

• Remove the inhaler from your mouth, and hold your breath for about 10 seconds, then breath out..

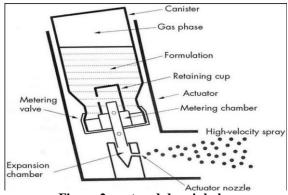


Figure 2: metered dose inhaler

2. Dry powder inhaler

It's a flexible framework that requires some level of ability. The name itself demonstrates that formulation id solid structure. It is a bolus drug conveyance gadgets that contain the strong medication in a dry powder mixture that fluidized when the patient breathes in. It contains the dynamic medication alone or has a transporter powder blended in with the medication to expand the stream properties of a medication. Dry powder inhaler has a more noteworthy security, simplicity of dealing with, and moderately modest when contrasted with metered portion inhaler. There is no requirement for unsafe charge like CFC. They can be intended for a solitary or multi-portion reason. The standard of dry powder inhaler is given beneath

A)Unit-Dose Devices:Single- dose powder inhaler are devices in which a powder containing capsule is placed in a holder The capsule is opened within device and powder is inhaled.

It consists of,

• Spinhaler:

It works similar to rotahaler, except that outer sleeves slide down to pierce the capsule and propellant disperse the drug.

• Rotahaler:



ISSN: 2249-7781

Insert a capsule into the rotahaler, the colored end first, twists the rotahaler to break the capsule. Inhale deeply to get powder into the airway. Several breaths may be required, does not require the coordination of the aerosol.

B)Multi-dose Devices:

The multi-dose device uses a circular disk that contains either four or eight powder doses on a single

disk. The doses are maintained in separate aluminum blister reservoirs until just before inspiration

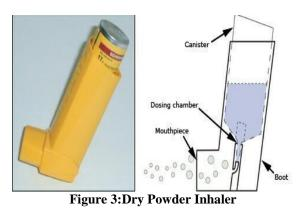
It consists of,

• Turbohaler:

It is a dry powder inhaler available in an easy to use format. It can overcome the need for both a carrier and loading individual doses.

• Dischaler

Classification of DPI formulations:



Dry powder inhaler: 1) novel DPI Liposomes Submicron particle

2)Temary system

3. Nebulizer:

The nebulizer is generally utilized as aerosolizing drug arrangement or suspensions for drug conveyance to

the respiratory lot and is especially utilized for the treatment of a hospitalized understanding. It is

regularly utilized in treating cystic fibrosis, asthma, and another respiratory illness.

A nebulizer is figured by,

- The drug arrangement innovation parenteral items
- Formulated in water
- Co-solvents
- pH over 5

There are two sorts of the nebulizer, specifically jet and ultrasonic,

I) Jet nebulizer:

In jet nebulizer, the fluid is changed over and splashed into fine beads by utilization of packed gas, for the anticipation of ways out of a huge bead from the devices the baffles are utilized in a jet Nebulizer

Disadvantages:

• Time utilization

• Drug wastage

ii) Ultrasonic nebulizer:

In ultrasonic sort, vaporized beads are delivered through high-recurrence vibrations of a

piezoelectric gem, for that the ultrasound waves are framed in it.

Highlights of ultrasonic nebulizers:

- More costly
- Heats up during activity, less commotion
- Less Rx time
- Large normal molecule size

V. EVALUATION OF PULMONARY DRUG DELIVERY DEVICES

1) Cascade impactors

Cascade impactors decide the streamlined exercises of vaporized particles by size-isolating the portion

in impactor plates. Cascade impactors surrender important airborne boundaries, for example, the fine molecule Fraction (FPF) mass middle aerodynamic diameter(MMAD).

2) Continuous cell cultures 38

Continuous cell societies are beneficial reproducible and simpler to use than essential cell societies

yet, they much of the time don't have the separated morphology and the biochemical qualities of

the first tissue. There are few cell lines coming about because of alveolar epithelial cells. A549 is a type II alveolar epithelial cell line that begins from human lung adenocarcinoma.

3)Primary cell cultures 39

The majority cell culture utilized as models for pulmonic drug conveyance and pass on considers comprise of alveolar epithelial cells. Type Pneumocytes for essential culture can be taken out from the lung of various species. Human cells are the essentially illustrative of the clinical conditions, however they



are less accessible than cells from different well evolved creatures. Human sort II pneumocytes are taken out from typical lung tissue of patientsgoing

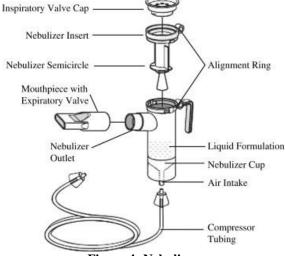


Figure 4: Nebulizer

through halfway lung resection. In culture, the cells experience isolation into

type I-like cells, as shown by morphological and histochemical change.

4) Passive inhalation:-

During latent inward breath of aerosolized medications, creatures are kept wakeful and permitted to breath

regularly. Aerosolized medications are conveyed utilizing anaerosolisation chamber in entire body, head-just or

nose-just presentation frameworks. The gadgets most as often as possible utilized for producing mist concentrates are

nebulisers.Passive inward breath is essentially utilized in the mouse and less as often as possible in bigger creatures (rodent,

guinea-pig, canine). This technique is more delegate of medication conveyance to the human lungs than

intratracheal instillation of enormous volumes of fluids. The medication focus in the airborne is determined by inspecting the test air and evaluating the medication in the example.

VI. CONCLUSION

Pneumonic medication conveyance gadgets has been assumed critical function into the drug field, since it is a needle free method. As of late, numerous infections conditions like respiratory sicknesses, cardiovascular illnesses, and larynx just as pharynx problems treat by organization of pneumonic medication conveyance. As more productive aspiratory drug conveyance gadgets and modern details become may accessible, doctors and wellbeing callings will have a decision of a wide assortment of gadget and definition blends that will target explicit cells or areas of the lung, evade the lung's leeway systems and be held inside the lung for longer periods. Besides, pneumonic medication gadgets which have permitted to modest quantity of the craving portion conveyed to the successful body regions, decline un-needed site impacts and raise adequacy and patient consistence. clinical Subsequently, pioneer specialized period most recent new aspiratory drug gadgets are generally progressive, helpful and successful gadgets as opposed to intravenous or some other course of the organization.

REFERENCE:

- [1]. Michael T. Newhouse., Encyclopedia of Pharmaceutical Technology, Dekker. New York Informa Healthcare USA, 2000, 19, 1279-1285.
- [2]. Derek I.D., & Jesse Z., Review on "dry powder platform for pulmonary drug delivery".,Particuology., 2008, 225–238
- [3]. Tortora G.J., Grabowski S. R., "Principles of Anatomy and Physiology", 10th edition, John Willey & Sons, Inc., 785-788.
- [4]. Ross and Wilson, "Anatomy and Physiology in Health and Illness" By Waugh Anne and Grant Allison, 9th edition, Churchill Livingstone, Spain, 239-250.
- [5]. Groneberg DA, Witt C, Wagner U, Chung KF, fundamental of pulmonary drug delivery. Respiratory medicine 2003;97(4):382-7
- [6]. Banker G.S. and Rhodes T. R., Modern Pharmaceutics, Marcel Dekker, 4, 529-586.
- [7]. Cole R.B. & Mackay A.D., Concepts of pulmonary physiology. In. Essentials of respiratory disease, New York, Churchill Livingstone, 1990,3, 49–60.
- [8]. Clark AR. Medical aerosol inhalers. Past, present and future. Aerosol Sci Techno 1995; 22: 374–391.
- [9]. Grossman J. The evolution of inhaler technology. J Asthma1994; 31: 55–64.
- [10]. Newman SP, Clarke SW. Inhalation devices and techniques. In Asthma, 3rd edn, eds Clark TJH, Godfrey S, Lee TH. London: Chapman & Hall, 1992; 469–505.
- [11]. Pedersen S. Inhalers and nebulizers: which to choose and why. Resp Med 1996; 90: 69–77.
- [12]. Ganderton D. Targeted delivery of inhaled drugs: current challenges and future goals. J Aerosol Med 1999; 12(Supple 1): s3–s8.

DOI: 10.35629/7781-0502482490 | Impact Factor value 7.429 | ISO 9001: 2008 Certified Journal Page 488



ISSN: 2249-7781

- [13]. Dolovich M. New propellant-free technologies under investigation. J Aerosol Med 1999; 12(Supple 1): s9–s17.
- [14]. Holger Schulz: Mechanisms and factors affecting intrapulmonary particle deposition: implications for efficient inhalation therapies. PSTT, 1998, 8,336-344.
- [15]. Glyn Taylor, Ian Kellaway, pulmonary drug delivery system, Gutenberg press, Malta ,275-297.
- [16]. MalgorzataSmola, ThierryVandamme, Adam Sokolowski, Nano carriers as pulmonary drug delivery systems to treat and to diagnose respiratory and non respiratory diseases, Int JNanomedicine, 2008, 3(1), 1–19.
- [17]. Gabrielle Pilcer, Francis Vanderbist, Karim Amighi, Preparation and characterization of spray-dried tobramycin powders containing nanoparticles for pulmonarydelivery,International Journal of Pharmaceutics, 2009, 365(1-2): 162–16918
- [18]. Yang Fan1, Wu Shan-Guang, Pan Yu-Fang, Song Feng-Lan and Li Tao Preparation and characteristics of erythromycin microspheres for lung targeting, Drug development and industrial pharmacy, 2009, 35(6): 639-645.
- [19]. Jean C. Sung, et al. Formulation and Pharmacokinetics of Self-Assembled Rifampicin Nanoparticle Systems for Pulmonary Delivery, Pharmaceutical Research, 2009, 26(8), 1847-1855
- [20]. Jennifer Fiegel, Lucila Garcia-Contreras, Matthew Thomas, Jarod VerBerkmoes, Katharina Elbert, Anthony Hickey and David Edwards. Preparation and in Vivo Evaluation of a Dry Powder for Inhalation of Capreomycin, Pharmaceutical Research, 2008, 25(4): 805-811.
- [21]. Mayank Joshi, AmbikanandanMisra, DPI of liposomal ketotifen fumarate: Formulation and characterization, International Journal of Pharmaceutics, 2001, 223(1-2), 15-27.
- [22]. .AmbikanandanMisra, M.B. Chougale, B.K.Padhi, Preparation, characterization and Pharmacokinetics of nano liposomal dry powder inhaler of Tacrolimus, International Journal of Nanomedicine, 2007, 2, 1-14.
- [23]. Yong Ho Kimaand Katherine S. Shing. Supercritical fluidmicronized ipratropium bromide for pulmonary drug delivery, Powder Technology, 2008, 182(1): 25-32
- [24]. Threlfall, T. Crystallization of polymorphs: Thermodynamic insight into the role of solvent, Organic

Process Research & Development, 2000, 4(5): 384-390.

- [25]. N.R. Rabbani, P.C. Seville. The influence of formulation components on the aerosolisation properties of spraydried powders, Journal of Controlled Release, 2005, 110(1): 130–140.
- [26]. Heidi M Mansour, Yun-seok Rhee, Xiao Wu. Nanomedicine in pulmonary delivery, International Journal of Nanomedicine, 2009,4:299-31916. Maa YF, Prestrelski SJ. Biopharmaceutical powders: Particle formation and formulation considerations, Current Pharmaceutical Biotechnology, 2000, 1(3): 283–302.
- [27]. Maa YF, Prestrelski SJ. Biopharmaceutical powders: Particle formation and formulation considerations, Current Pharmaceutical Biotechnology, 2000, 1(3): 283–302.
- [28]. Rehman M, Shekunov BY, York P. Optimization of powders for pulmonary delivery using supercritical fluid technology. European Journal of Pharmaceutical Sciences, 2004, 22(1): 1–17.
- [29]. H. H. Y. Tong and A. H. L. Chow1Control of Physical uForms of Drug Particles for Pulmonary Delivery by Spray Drying and Supercritical Fluid Processing KONA. 2006, 24: 27-40.
- [30]. El-Baseir MM, Phipps MA, Kellaway IW. Preparation and subsequent degradation of poly(l-lactic acid) microspheres suitable for aerosolization: a physico-chemical study. International Journal of Pharmaceutics, 1997, 151(2): 145–153.
- [31]. Chaturvedi N. P., Solanki h. International Journal of Applied Pharmaceutics, ISSN-0975-7058 Vol 5, Issue 3, 2013.
- [32]. Gangurde H.H. 1, 2, chordiyam.a approaches and devices used in pulmonary drug delivery system: a review.
- [33]. Mr. SagarKishorsavale, dept. of Pharmaceutics 2015-2016 avengersavale16@gmail.com.
- [34]. Paul J. Atkins and Timothy M. Crowder.The Design and Development of Inhalation Drug Delivery Systems. Modern Pharmaceutics by Marcel Dekker, P.1-31.
- [35]. .Hindle M and Byron Pr. Dose Emissions from Marketed Dry Powdered Inhalers. Int J Pharm. 1999;116–169.
- [36]. Tangri and S. Khurana DIT-Faculty of Pharmacy, Mussoorie Diversion Road, Bhagwantpura, Dehradun-248001, Uttarakhand, India



International Journal of Pharmaceutical Research and Applications

ISSN: 2249-7781

- [37]. Basavaraj K, Nanjwade, Sagar A. Adichwal PDA journal of pharmaceutical science and technology vol.65 no. 5 513-534
- [38]. . Lin H. Li. Cho HJ. Air-liquid interface (ALI)culture of human bronchial epithelial cellmonolayers as an in vitro model for airway drugtransport studies. J Pharm Sci 2007, 96, 2, 341-350.
- [39]. Blank F. Rothen-Rutishauser B.M. Schurch S., Anoptimized in vitro model of the respiratory tractwall to study particle cell interactions. J AerosolMed 2006, 19, 3, 392-405